

### **Model Name**

## **MX726 Projector**

# Unique selling point

- \* 4000ANSI Lumen High Brightness
- \* 11000:1 High Contrast Ratio
- \* Blu-ray Full HD 3D support
- \* MHL mirror the screen of smart device
- \* SmartEco



**Trade Mark** 







Projection System	DLP							
Native Resolution	XGA (1024x768)	XGA (1024x768)						
Brightness	4000 ANSI Lumen							
Contrast Ratio	11000:1							
Display Color	I.07 Billion Colors							
Lens	F=2.59~2.91, f=16.87~21.87mm							
Aspect Ratio	Native 4:3 (5 aspect ratio sele	Native 4:3 (5 aspect ratio selectable)						
Throw Ratio	1.5-1.9(65.6"@2m)							
Image Size (Diagonal)	50" ~ 300"							
Zoom Ratio	1.3x							
Lamp Type	280W							
Lamp(Normal/Economic/SmartEco Mode)*	3000/4000/6000 hours							
Keystone Adjustment	2D, Vertical & Horizontal ± 30 degrees							
	•							
Projection Offset	Vertical: 125% ±5%  VG \( \lambda \lam							
Resolution Support	VGA(640 x 480) to WUXGA_RB(1920 x 1200)*RB = Reduced blanking							
Horizontal Frequency	15K-102KHz							
Vertical Scan Rate	23-120Hz	100: 100	000: 1000					
Compatibility	HDTV Compatibility	480i, 480p, 576i, 576p, 720p, 1	υουι, 1υσυρ					
	Video Compatibility	NTSC, PAL, SECAM						
	3D Compatibility	Frame Sequential: Up to 60Hz	•					
	(Please refer to User Manual	<del>-</del> •	·					
	for detailed support timing.) Side by Side: Up to 24Hz 1080p  Top Bottom: Up to 60Hz 1080p							
		Top Bottom: Op to don't Tool	•					
Interface	Computer in (D-sub 15pin)		× 2					
	HDMI		x2 (HDMI with MHL2.0 x1, HDMI x 1)					
	MHL		x I (HDMI with MHL2.0)					
	Monitor out		x I					
	Composite Video in (RCA)		хI					
	S-Video in		хI					
	Audio in (Mini Jack)		x l					
	Audio in (L/R)		xI					
	Audio out (Mini Jack)		x I					
	Microphone in(Mini jack)		x l					
	Speaker		10W x I					
	LAN(RJ-45)		x I (LAN Control & LAN display)					
	USB (Type A)		x I					
	USB (Type Mini B)		хI					
	DC 12V Trigger (3.5mm Jack)	)	x I					
	RS232 (DB-9pin)		x I					
	IR Receiver		x2 (Front+Rear)					
Dimensions	Dimensions(W $\times$ H $\times$ D)		314.2x116x216.3mm (include feet) 314.2x102x216.3mm (exclude)					
	Weight		7.28 lbs (3.3 Kg)					
Power			AC100 to 240V, 3.9A, 50 to 60 Hz					
I UWCI	Power Supply		370W(Normal), 310W(Eco), Network standby <6W, Stand					
	Power Consumption		Automatic power off after 20 minutes without a display source					
Audible Noice	Power Management Function		Automatic power on arter 20 millioutes without a display source					
Audible Noise On-Screen Display Languages	37/34 dBA (Normal/Economi	·						
On-Screen Display Languages	Arabic/Bulgarian/ Croatian/ Czech/ Danish/ Dutch/ English/ Finnish/ French/ German/ Greek/ Hindi/ Hungarian/ Italian/ Indonesian/ Japanese/ Korean/ Norwegian/ Polish/ Portuguese/ Romanian/ Russian/ Simplified Chinese/Spanish/ Swedish/ Turkish/ Thai/ Traditional Chinese (28 Languages)							
Picture Modes**	**Dynamic / <b>Presentation</b> / sRGB / Cinema / (3D) / User 1 / User 2							
Accessories	Standard		Optional					
	Carry bag	Power Cord (by region)	Spare Lamp Kit					
	Remote Control w Battery	VGA cable	Ceiling mount kit					

Remote Control w Battery

\*Lamp life results will vary depending on environmental conditions and usage. Actual product's features and specifications are subject to change without notice.

User Manual CD

Lens Cover

\*\* Default mode is Presentation. When 3D is on, Picture Modes only shows 3D. When 3D is off, it is not shown in Picture Modes.

VGA cable

Warranty Card (by region)

QSG

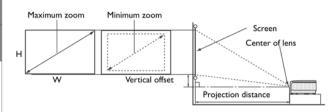
Ceiling mount kit

3D Glasses

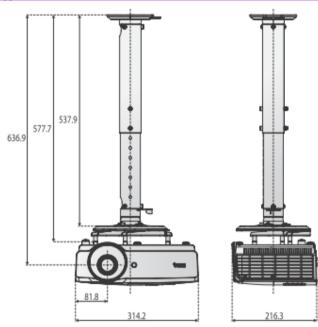
# MX726 Projector

### **Distance Chart**


Screen size			Distanc	Offset (mm)			
Diag	onal	Width	Height	Min Dis-	Average	Max Dis-	A (mm) @
inch	mm	mm	mm	tance		tance	Wide mode
50	1270	1016	762	1524	1763	2002	106
60	1524	1219	914	1829	2115	2402	127
70	1778	1422	1067	2134	2468	2802	148
80	2032	1626	1219	2438	2820	3202	169
90	2286	1829	1372	2743	3173	3603	191
100	2540	2032	1524	3048	3526	4003	212
110	2794	2235	1676	3353	3878	4403	233
120	3048	2438	1829	3658	4231	4804	254
130	3302	2642	1981	3962	4583	5204	275
140	3556	2845	2134	4267	4936	5604	297
150	3810	3048	2286	4572	5288	6005	318
160	4064	3251	2438	4877	5641	6405	339
170	4318	3454	2591	5182	5993	6805	360
180	4572	3658	2743	5486	6346	7205	381
190	4826	3861	2896	5791	6698	7606	402
200	5080	4064	3048	6096	705 I	8006	424
250	6350	5080	3810	7620	8814	10008	530
300	7620	6096	4572	9144	10577	12009	636



# **Ceiling mount Chart**



## **Dimension**





Unit: mm

